




LEARNER ATTAINMENT TARGETS

LIFE SKILLS GRADE 2

2010



FOREWORD

Since the year 2004 teachers in the Foundation Phase have been teaching our learners within the framework of the National Curriculum Statement (NCS) which stipulates the content to be mastered and sets the minimum performance standards to be obtained by learners at the end of each grade. In our efforts to assist teachers to plan for classroom implementation we conducted orientation workshops in 2003 and followed this up with in-service training courses during the first year of implementation in 2004.

Head office and district curriculum personnel have been monitoring the classroom practices of teachers and the performance of learners in the Foundation Phase conducting on-site school visits and engaging in constant dialogue with teachers and other partners. The evidence we obtained indicated that the attainment levels of our learners in this phase remained well below expectations particularly in Mathematics and Languages.

In our quest to address the low performance levels of our learners in these areas we formulated and embarked on a Literacy and Numeracy improvement strategy, focusing our energies on developing and providing support material and training teachers on how to plan for teaching and assessment on a quarterly basis.

These efforts gave rise to the conceptualization and development of Learner Attainment Target (LAT) documents for each of the Learning Outcomes per grade and per quarter in Languages and Mathematics. The targets in our LAT document are similar to, and serve the same purpose as, the milestones in the National Foundations for Learning Campaign document which was launched after the conceptualization of our LAT documents. The Province decided to have uniformity in all Learning Programmes by developing Learner Attainment Targets for Life Skills. This Life Skills LAT document also will provide guidelines to teachers on how to align the National and Provincial documents when they are engaged in the planning, teaching and assessment process.

The Learner Attainment Target document strengthens the Foundation for Learning Assessment Framework document by specifying the Learning Outcomes and Assessment Standards in which the content explained in the milestones are embedded. It identifies formal assessment tasks for each term, specifies the assessment tools to be used and provides exemplars of formal assessment tasks.

It should be noted that this is a working document which is to be used in 2010 .Teachers are therefore requested to interrogate this document while using it and to forward written suggestions for improvement to this office via your District Office.

Dr Frank Peters

Director: Curriculum ECD & GET Programmes

Enquiries related to this document should be directed to:Dr T ReddyTel: 040 608 4780Ms P.Z NgculuTel: 040 6084667

CONTENTS

Introduction

Section 1

Learner Attainment Targets for Terms 1 - 4

- Learning Outcome 1
- Learning Outcome 2
- Learning Outcome 3
- Learning Outcome 4

Section 2

A summary of Formal Assessment Tasks for Terms 1 – 4

Section 3

Description of Formal Assessment Tasks

- Term1
- Term 2
- Term 3
- Term 4

Section 4

Formal Assessment Tasks (Term 1) Teacher Copy

- Activity 1
- Activity 2
- Activity 3
- Activity 4

Section 5

Assessment Tools for Formal Assessment Tasks

Section 6

Programme of Assessment

Acknowledgements

INTRODUCTION

BACKGROUND

The Learner Attainment Targets (LAT) is a component of the National Literacy Strategy. The Provincial Task Team, comprising of Provincial Curriculum Planners and District Curriculum Advisors, made reference to this component and developed a very user friendly and relevant document (as per the assessment policy requirement).

The Learner Attainment Targets for Literacy in the four languages (English, Afrikaans, IsiXhosa and Sesotho) were developed in 2007 and the Numeracy Learner Attainment Targets in 2008. In this Life Skills LAT document the attainment targets are derived from the Learning Outcomes and Assessment Standards from the Life orientation Learning Area and have been packaged into four terms.

CONTENTS

- Learner Attainment Targets for each of the Learning Outcomes and Assessment Standards for Grades R - 3 are packaged per term
- Learning Outcomes and Assessment Standards targeted for informal and formal assessment per term
- A summary of the formal assessment tasks
 - Suggested activities, forms and tools for the Formal and Informal Assessment Tasks
- Exemplars of formal assessment tasks for the first term with the assessment tools required
- A Programme of Assessment

Section 1

Learner Attainment Targets

- It is essential that you continuously assess your learners' progress through both a **formal** and an informal assessment programme.
- Therefore the Learner Attainment Targets address the relevant Learning Outcomes and Assessment Standards used for Formal and Informal Assessment.
- There are four terms indicated on each page by means of columns.
- Under each term there are shaded and non shaded areas.
- There's 1 Formal Assessment Tasks (FAT). FAT per term as per National Assessment Policy requirements for Life Skills
- Exemplars of Formal Assessment Tasks are developed for the First Term only.
- Teachers are expected to develop their own Formal Assessment Tasks for Terms 2, 3 and 4.
- The FATs indicate the minimum requirement to be attained per term.
- Non shaded areas represent Informal Assessment Tasks.
- Teachers should ensure that assessment is not only considered as written work, but incorporates practical and oral work as well.
- The Assessment Task, therefore, needs to be infused into the normal teaching and learning time over a period of time e.g. 5-7 consecutive days

A SUMMARY OF FORMAL ASSESSMENT TASKS

This page is a summary of the Formal Assessment Tasks for the whole year.

Section 3

DESCRIPTION OF FORMAL ASSESSMENT TASKS

This section includes:

- > The Learning Outcomes and Assessment Standards targeted per term
- > The number of the Formal Assessment Task
- The attainment targets to assist the teacher to develop the required assessment tasks per term
- > Examples of activities per attainment target
- > The form of assessment (oral, practical or written response)
- > The tool for the Formal Assessment Task

Section 4

FORMAL ASSESSMENT TASKS

TEACHER COPY

This section includes:

> A teacher copy of the Formal Assessment Tasks for the first term.

Section 5

FORMAL ASSESSMENT TASKS

LEARNER COPY

This section includes:

- > The written response for the Formal Assessment Tasks of the first term
- > Worksheets for the learners
- A rubric at the bottom of each worksheet to assess and record every learner's performance using the National codes(as per National Assessment Policy requirements)

ASSESSMENT TOOLS

This section includes:

> Assessment tools for the Formal and Informal Assessment Tasks of the first term

Section 7

PROGRAMME OF ASSESSMENT

This section includes:

- > A Programme of Assessment for the four terms
- > The main focus of each Formal Assessment Task
- > Activities for the Formal Assessment Tasks

We are confident that the attainment targets will assist teachers to track learner performance more efficiently. Targets would ensure the standardization of the assessment process in schools in the Province of the Eastern Cape.

LEARNER ATTAINMENT TARGETS Terms 1-4 Grade 2

	GRADE 2					
	LEARNER ATTAINMENT TARGETS					
	LO1: HEALTH PROMOTION					
ASSESSMENT STANDARD	TERM 1	TERM 2	TERM 3	TERM 4		
AS 1 – Describes sources of clean water and unclean water and simple water purification water.	 ✓ Describes sources of clean water and unclean water and simple water purification water. 	 ✓ Describes sources of clean water and unclean water and simple water purification water 	 ✓ Describes sources of clean water and unclean water and simple water purification water 	 ✓ Describes sources of clean water and unclean water and simple water purification water 		
	✓ Learners name and describe types of natural sources of water e.g. rain, rivers, dams	✓ Learners name and describe natural and artificial sources of water e.g. rain ,river spring ,taps boreholes	✓ Learners name and describe any forms of water. E.g. cold, hot, liquid, solid and gas	 ✓ Learners describe the difference between various forms of water using pictures /charts 		
	✓ The learners may use pictures or charts to identify these sources.	 ✓ The learners may use pictures or charts to identify these sources. 	✓ The learners may use pictures or charts to identify these sources.	 ✓ Uses of water in the community e.g. for building houses 		
	✓ Naming basic uses of clean water at home e.g. washing, drinking cooking etc	 ✓ Naming of different uses of water at home and school. E.g. irrigation, cleaning etc. 	 ✓ Uses of water in the community e.g. for building houses , 	 ✓ Learners discuss cleaning of water through recycling 		

		GRADE 2				
	LEARNER ATTAINMENT TARGETS					
	L	O1: HEALTH PROMOTION	N			
ASSESSMENT STANDARD	TERM 1	TERM 2	TERM 3	TERM 4		
	 ✓ Learners name, describe and discuss basic water purification methods. 	 ✓ Differentiation of clean and unclean water through decanting method. 	 ✓ Learners use filtration method to purify water. 	✓ They discuss about different storage systems e.g. within their community, rural and urban.		
	 They discuss about different storage systems within their immediate communities. 	✓ They discuss about different storage system e.g. rural vs urban rural dam	 They discuss about different storage systems e.g. rural and urban 			
AS 2 – Suggests and investigates actions to make the home and school environment healthier.	 ✓ Suggests and investigates actions to make the home and school environment healthier 	 ✓ Suggests and investigates actions to make the home and school environment healthier 	 ✓ Suggests and investigates actions to make the home and school environment healthier 	 ✓ Suggests and investigates actions to make the home and school environment healthier 		
	 ✓ Learners investigate and suggest ways of keeping their 	 Learners investigate and suggest ways of keeping their 	 Learners engage in recycling and tree planting projects. 	 Learners investigate and suggest ways of keeping their 		

		GRADE 2					
	LEARNER ATTAINMENT TARGETS						
	L	01: HEALTH PROMOTION	١				
ASSESSMENT STANDARD	TERM 1	TERM 2	TERM 3	TERM 4			
	classroom, and school environment healthy. e.g. sweeping, avoid littering etc.	classroom, school and home environment healthy. e.g. sweeping, avoid littering etc.	e.g. papers, bottles, plastic bags	environment healthy e.g. filling of potholes, cleaning of streets etc.			
	 ✓ Identification of unsafe and poisonous products in the home e.g. paraffin, medicines, tablets etc. ✓ Basic action in cases of emergency. 	 ✓ Identification of unsafe products in the home and school e.g. paints, paint powders etc. 	 ✓ Learners are made aware of dangerous weapons/tools in the school and home environment. e.g. scissors, broken bottles lying around, garden tools 	✓ Learners are made aware of dangerous weapons/tools in the school and home environment. e.g. scissors, broken bottles lying around, garden tools			
			 ✓ Learners identify safety related signs in their environments. e.g. danger signs etc. 				

		GRADE 2				
	LEARNER ATTAINMENT TARGETS					
	L	01: HEALTH PROMOTION	l			
ASSESSMENT STANDARD	TERM 1	TERM 2	TERM 3	TERM 4		
ASSESSMENT STANDARD AS3 – Identifies communicable diseases and explains measures to protect self and others.	 ✓ Identifies communicable diseases and explains measures to protect self and others ✓ Learners identify and explain common communicable diseases. e.g. coughing, measles, chicken pox etc. 	 ✓ Identifies communicable diseases and explains measures to protect self and others ✓ Learners identify and explain communicable diseases further e.g. HIV/AIDS, Tuberculosis ✓ 	 ✓ Identifies communicable diseases and explains measures to protect self and others ✓ Learners discuss symptoms of these communicable diseases e.g. tuberculosis Sweating Coughing Lose weight Sores around the mouth 	 ✓ Identifies communicable diseases and explains measures to protect self and others ✓ Learners further discuss symptoms of these communicable diseases e.g. cholera Watery diarrhoea Vomiting Cramps in the legs Patient feels very thirsty ✓ Typhoid 		
	✓ measles	✓	etc ✓ Malaria • Fever • Headache and body ache • Nausea	 Severe headache Fever with low pulse Dry white coated tongue 		

		GRADE 2					
	LEARNER ATTAINMENT TARGETS						
	L(O1: HEALTH PROMOTION	1				
ASSESSMENT STANDARD	TERM 1	TERM 2	TERM 3	TERM 4			
		✓ HIV infected person					
	 ✓ Learners explain how common communicable diseases can be passed on from one person to another e.g. sneezing coughing without covering your mouth etc 	 Learners further discuss how communicable diseases can be passed on from one person to another. e.g playing with used needles (blood transfusion) 	 ✓ Learners further discuss how communicable diseases can be passed on from one person to another. (TB) –through air Malaria-Mosquito bite 	 ✓ Learners further discuss how communicable diseases can be passed on from one person to another. Cholera-through food and water Typhoid - 			
	 ✓ Learners discuss basic precautions against the spread of diseases. e.g. washing of hands before you eat and after using the toilet etc. 	✓ Learners further discuss precautions against the spread of diseases. e.g. not to touch another person's blood etc.	✓ Learners further discuss precautions against the spread of diseases.	✓ Learners further discuss precautions against the spread of diseases and how they can be cured.			

GRADE 2				
	LEAI	RNER ATTAINMENT TARG	ETS	
	L	O1: HEALTH PROMOTION	1	
ASSESSMENT STANDARD	TERM 1	TERM 2	TERM 3	TERM 4
AS 4 – Identifies road signs relevant to pedestrians and explain their meanings.	 ✓ Identifies road signs relevant to pedestrians and explain their meanings. ✓ Learners discuss the basic rules of using the road e.g. crossing the road, walking facing oncoming traffic etc. 	 ✓ Identifies road signs relevant to pedestrians and explain their meanings. ✓ Learners name and discuss rules for crossing the road and basic signs e.g. pedestrian crossing, robots, stop signs, scholar patrol etc ✓ Road Signs 	 ✓ Identifies road signs relevant to pedestrians and explain their meanings. ✓ Learners explain the meaning and importance of obeying road signs. e.g. to cross the road safely to gain road awareness skills 	 ✓ Identifies road signs relevant to pedestrians and explain their meanings. ✓ Learners explain the meaning of and importance of obeying road signs.

GRADE 2				
	LEARNER ATTAINMENT TARG	ETS		
LO1: HEALTH PROMOTION				
ASSESSMENT STANDARD TERM 1 TERM 2 TERM 3 TERM 4				
Stop sign				

		GRADE 2				
	LEARNER ATTAINMENT TARGETS					
		SOCIAL DEVELOPMEN				
ASSESSMENT STANDARD AS 1 – Discusses children's rights and responsibilities and participates in classroom voting.	 ✓ Discusses children's rights and responsibilities and participates in classroom voting. ✓ Learners discuss and draw specific rules and responsibilities in the classroom and school.(code of conduct of learners) ✓ The teacher explains the concept and purpose of voting. ✓ Learners participate in a classroom voting for the class leader 	 ✓ Discusses children's rights and responsibilities and participates in classroom voting. ✓ Learners discuss their rights and responsibilities, corresponding the responsibilities to the rights using pictures. ✓ Learners discuss roles and responsibilities of the class leader. 	 ✓ Discusses children's rights and responsibilities and participates in classroom voting. ✓ Learners further discuss their rights and responsibilities, corresponding the responsibilities to the rights using pictures. 	 ✓ Discusses children's rights and responsibilities and participates in classroom voting. ✓ Learners discuss their rights and responsibilities, corresponding the responsibilities to the rights using pictures. ✓ FAT 		

		GRADE 2		
ASSESSMENT STANDARD		SOCIAL DEVELOPMEN		
ASSESSMENT STANDARD AS 2 – Identifies national symbols and sings the National Anthem.	TERM 1 ✓ Identifies national symbols and sings the National Anthem. ✓ Learners identify National symbols such as National flag, protea, S.A flag S.A flag	TERM 2 ✓ Identifies national symbols and sings the National Anthem. ✓ Learners identify National symbols such as National flag, protea, blue crane, coat of arms Blue crane Blue crane Image: Coat of arm Coat of arm Image: Coat of arm	 TERM 3 ✓ Identifies national symbols and sings the National Anthem. ✓ Learners identify National symbols such as National flag, protea, blue crane, coat of arms, springbok ✓ Image: Springbok 	 TERM 4 ✓ Identifies national symbols and sings the National Anthem. ✓ Learners identify National symbols such as National flag, protea, blue crane, coat of arms, springbok, galjoen and yellowwood. Øilionaries (Saljoen fish) Øilionaries (Saljoen fish)
21	Learners learn the national Anthem 'Nkosi sikelel'iAfrika'- e.g. for official events			Yellowood tree
		Recognises the S.A.	Understanding of different languages within the	Recognition of National

		GRADE 2				
		ER ATTAINMENT TARGE	TS			
	LO2: SOCIAL DEVELOPMENT					
ASSESSMENT STANDARD	TERM 1	TERM 2	TERM 3	TERM 4		
AS 3 – Lists qualities of a good friend and gives reasons.	 ✓ Lists qualities of a good friend and gives reasons. ✓ Learners discuss about 	 Lists qualities of a good friend and gives reasons. 	 ✓ Lists qualities of a good friend and gives reasons. 	 ✓ Lists qualities of a good friend and gives reasons 		
	good and bad friends. e.g. Good friends share, compliment with each other. Bad friends fight, steal, tease and hurt each other	 Learners discuss about the importance of forming friendship e.g through playing games, athletics etc. 	 e.g. friendly, kind, sweet, honest, sympathetic etc 			
	 ✓ Understanding of individual uniqueness and friendship trends. e.g. I am special ✓ Coping in social 	 ✓ Understanding of other people's uniqueness e.g using a picture discussing how people are different from each other 	✓ Coping in social situations in the community e.g. bullying, working with others as a member of a community, conflicts etc.			
22	situations at school eg. bullying, working with others as a member of a group, conflicts etc.	 Coping in social situations at home eg. bullying, working with others as member of a family, conflicts etc. 	conflicts etc.			

		GRADE 2				
	LEARN	IER ATTAINMENT TARG	ETS			
LO2: SOCIAL DEVELOPMENT						
ASSESSMENT STANDARD	TERM 1	TERM 2	TERM 3	TERM 4		
AS 4 – Identifies values and morals from diverse South African cultures.	 ✓ Identifies values and morals from diverse South African cultures. ✓ Learners identify and understand their own culture. 	 ✓ Identifies values and morals from diverse South African cultures. ✓ Learners identify and understand different South African cultures. 	 ✓ Identifies values and morals from diverse South African cultures. ✓ Learners observe their heritage during the heritage month. e.g. diet, attire, their historical background etc. 	 ✓ Identifies values and morals from diverse South African cultures ✓ Learners identify and understand what is acceptable and not acceptable within their own culture in their communities and 		
	✓ Learners identify and understand what is acceptable and not acceptable within their own culture at home and school	 ✓ Learners identify and understand what is acceptable and not acceptable within their own culture at home and ✓ community 	 ✓ Learners identify and understand what is acceptable and not acceptable within their own culture in different communities. 	country.		

		GRADE 2				
	LEARNER ATTAINMENT TARGETS					
ASSESSMENT STANDARD ASS 5 – Describes important days from diverse religions.	 TERM 1 ✓ Describes important days from diverse religions. 	 ✓ Describes important days from diverse religions. 	 TERM 3 ✓ Describes important days from diverse religions. 	 ✓ Describes important days from diverse religions. 		
	 ✓ Learners discuss and describe their own religion and some important religious days that fall within this term e.g. Good Friday, etc. 	 ✓ Learners discuss and describe different religions. e.g. Hindu, Islamic, Traditional etc 	 ✓ Learners discuss and describe some religious days from other religions e.g. Diwali etc 	 ✓ Learners discuss and describe some religious days that fall within this term e.g. Christmas etc. 		
	 ✓ Understanding who celebrates these days, how and why. 	✓ Understanding who celebrates these days and why.	 ✓ Understanding who celebrates these days, how and why. 	 ✓ Understanding who celebrates these days, how and why. 		

GRADE 2								
	LEARNER ATTAINMENT TARGETS							
	LO3:	PERSONAL DEVELOPMI	ENT					
ASSESSMENT STANDARD	TERM 1	TERM 2	TERM 3	TERM 4				
AS 1 – Identifies positive aspects of self.	 ✓ Identifies positive aspects of self. 	 ✓ Identifies positive aspects of self. 						
	 ✓ Learners understand who they are and that they are unique and special 							
	 ✓ Learners identify and acknowledge what they are good at. 	 ✓ Learners identify and acknowledge what their peers are good at. 						
	 ✓ Learners recognise and respect others 							
	 ✓ Take pride in their achievement 							
AS 2 – Describes what to do to treat own body well.	 ✓ Understand why it is important to get enough sleep. 	 ✓ Understand the need for a proper diet. 	 ✓ Understand the importance of exercise how it helps the body. 					

	GRADE 2							
	LEA	RNER ATTAINMENT TARG	SETS					
	LO3	: PERSONAL DEVELOPM	ENT					
AS 3 – Demonstrates and discusses emotions in various situations.	 ✓ Explain what makes them happy or angry. 	 ✓ Dealing with anger loss, sadness, etc. 	 ✓ Demonstration of emotional capability like kindness to others, taking responsibility, etc. 					
AS 4 – Demonstrates appropriate behaviour in conflict situations.	 ✓ Listening and respecting other people's views. 	 ✓ Ability to negotiate with others. 	 Accepting conflict as part of life and learning to deal with it. 	 ✓ Ability to compromise. 				
AS 5 – Demonstrates appropriate classroom behaviour including group work skills.	 ✓ Describing own role in the classroom. 	 Listening to others during group in activities. 						
		 ✓ Understanding of rules like taking turns in group work. 						
		 ✓ Individual responsibility and contribution to a group activity. 						

	GRADE 2								
LEARNER ATTAINMENT TARGETS									
	LO4: PHYSIC	AL DEVELOPMENT AND	MOVEMENT						
ASSESSMENT STANDARD	TERM 1	TERM 2	TERM 3	TERM 4					
AS1 – Participates in a variety of indigenous outdoor games with simple rules, individually and with a partner.	 Participates in a variety of indigenous outdoor games with simple rules, individually and with a partner. 	 Participates in a variety of indigenous outdoor games with simple rules, individually and with a partner. 	 Participates in a variety of indigenous outdoor games with simple rules, individually and with a partner. 	 Participates in a variety of indigenous outdoor games with simple rules, individually and with a partner. 					
	 ✓ Learners name indigenous games they know and explain how they are played.(Seasonal) 	 ✓ Learners name indigenous games they know and explain how they are played. (Seasonal) 	 ✓ Learners name indigenous games they know and explain how they are played. (Seasonal) 	 ✓ Learners name indigenous games they know and explain how they are played. (Seasonal) 					
	 ✓ Learners demonstrate various skills acquired whilst playing these games 	 ✓ Learners demonstrate various skills acquired whilst playing these games 	 ✓ Learners demonstrate various skills acquired whilst playing these games 	 ✓ Learners demonstrate various skills acquired whilst playing these games 					
	 ✓ Learners design their own games to be played alone or with a partner. 	 ✓ Learners design their own games to be played alone or with a partner. 	 ✓ Learners design their own games to be played alone or with a partner. 	 ✓ Learners design their own games to be played alone or with a partner. 					

	LO4: PHYSICAL DEVELOPMENT AND MOVEMENT								
ASSESSMENT STANDARD	TERM 1	TERM 2	TERM 3	TERM 4					
AS 2 – Participates in activities developing control, coordination and balance in the basic actions of locomotion, elevation and rotation with equipment.	 ✓ Participates locomotion, elevation and rotation with equipment. 	 ✓ Participates in activities developing control, coordination and balance, in the basic actions of locomotion, elevation and rotation with equipment. 	 ✓ Participates in activities developing control, coordination and balance, in the basic actions of locomotion, elevation and rotation with equipment. 	 ✓ Participates in activities developing control, coordination and balance, in the basic actions of locomotion, elevation and rotation with equipment. 					
	 ✓ Learners play different games and activities that develop control with or without equipment. 	 Learners play different games and activities that develop coordination and balance with or without equipment. 	 ✓ Learners play different games and activities that develop elevation and rotation with or without equipment. 	 Learners play different games and activities that develop control, coordination and balance, elevation and rotation with or without equipment. 					
	 ✓ Learners learn how to use given equipment appropriately and safely. in activities developing control, 	 ✓ Learners learn how to use given equipment appropriately and safely. 	 ✓ Learners learn how to use given equipment appropriately and safely. 	 ✓ Learners learn how to use given equipment appropriately and safely. 					

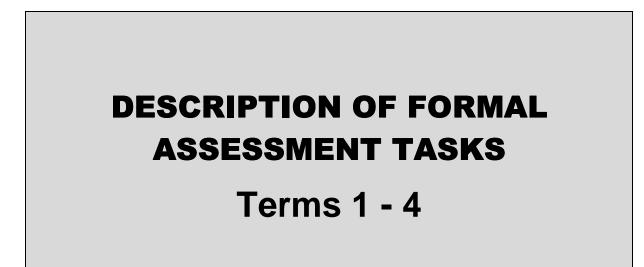
		GRADE 2						
LEARNER ATTAINMENT TARGETS LO4: PHYSICAL DEVELOPMENT AND MOVEMENT								
	coordination and balance, in the basic actions of							
AS 3 – Performs expressive movement/ patterns, rhythmically using various stimuli.	 ✓ Performs expressive movement/ patterns, rhythmically using various stimuli. 	 ✓ Performs expressive movement/ patterns, rhythmically using various stimuli. 	 ✓ Performs expressive movement/ patterns, rhythmically using various stimuli. 	 ✓ Performs expressive movement/ patterns, rhythmically using various stimuli. 				
	 ✓ Learners use the whole body or parts of the body to express different movements and rhythm. 	 ✓ Learners use the whole body or parts of the body to express different movements and rhythm. 	 ✓ Learners use the whole body or parts of the body to express different movements and rhythm. 	 ✓ Learners use the whole body or parts of the body to express different movements and rhythm. 				
	 ✓ Uses body actions to convey the mood of a song or poem. 	 ✓ Uses body actions to convey the mood of a song or poem. This can be demonstrated through songs, drama, story, games etc 	 ✓ Uses body actions to convey the mood of a song or poem. This can be demonstrated through songs, drama, story, games etc. 	 ✓ Uses body actions to convey the mood of a song or poem. This can be demonstrated through songs, drama, story, games etc. 				
AS 4 – Participates in structured activities using equipment.	 Participates in structured activities using equipment. 	 Participates in structured activities using equipment. 	 Participates in structured activities using equipment. 	 Participates in structured activities using equipment. 				

GRADE 2								
 LEARNER ATTAINMENT TARGETS								
	CAL DEVELOPMENT AND	MOVEMENT						
 Learners discuss	 Learners discuss	 Learners discuss	 Learners discuss					
rules they are going								
to apply in	to apply in	to apply in	to apply in					
structured activities.	structured activities.	structured activities.	structured activities.					
 ✓ Learners select								
equipment that they	equipment that they	equipment that they	equipment that they					
are comfortable with	are comfortable with	are comfortable with	are comfortable with					
and appropriate for	and appropriate for	and appropriate for	and appropriate for					
these activities.	these activities.	these activities.	these activities.					
 ✓ Learners participate								
in structured games	in structured games	in structured games	in structured games					
with or without	with or without	with or without	with or without					
equipment.	equipment.	equipment.	equipment.					

SUMMARY OF FORMAL ASSESSMENT TASKS

Terms 1 - 4

SUN	IMARY OF FORMAL ASSESSMENT TASKS
	LIFE SKILLS: GRADE 2
	TERM 1
TASK 1	LO 3 AS 1
	LO 3 AS 3
	LO 4 AS 1
	LO 1 AS 4
	LO 2 AS 3
	LO 1 AS1
	TERM 2
TASK 2	LO 2 AS 4&5
	LO 2 AS 3
	LO 3 AS 3,4 &5
	LO 1 AS 3
	LO 4 AS 1
	TERM 3
TASK 3	LO 3 AS 5
	LO 3 AS 2
	LO 2 AS 3
	LO 4 AS 1
	TERM4
TASK 4	LO 1 AS 2
	LO 2 AS 4
	LO 2 AS 5
	LO 4 AS 1,2,3&4



	DESCRIPTION OF FORMAL ASSESSMENT TASK: LIFE SKILLS GRADE 2: TERM 1							
LO	AS	FAT	ATTAINMENT TARGET	ACTIVITY	FORM	TOOL		
3	1	1	Identify positive aspect of self	Activity 1: Learners draw themselves. Below the drawing they write at least three sentences about what they like about their looks	Written	Rubric		
1	4	1	Identifies roads signs relevant to pedestrians and explain their meaning	Activity 2: LO 1 AS 2 Written Response Learners match traffic/road signs with words the correct word	Practical /demonstra tion	Checklist		
2	3	1	List qualities o a good friend and give reasons	Activity 3: LO 2 AS 3 They trace their hands and in each finger they write characteristics of a good friend	Oral/ Discussion	Checklist		

	DESCRIPTION OF FORMAL ASSESSMENT TASK: LIFE SKILLS GRADE 2: TERM 1							
LO	AS	FAT	ATTAINMENT TARGET	ACTIVITY	FORM	TOOL		
1	1	1	Describes sources of clean and unclean water and simple water purification	Activity 4 LO 1 AS 1 Ask the learners to bring 2 litre bottles to the class. Give them instructions how to make a sand filter (they use the upper part of 2 litre bottle.	Project	Rubric		
2	1	1	Discuss children's rights and responsibilities	Activity 5 LO 2 AS 1 Discussions about about children's rights and responsibilities. Each group copy one right onto a poster and display it in the classroom walls	Poster	Rubric		

	DESCRIPTION OF FORMAL ASSESSMENT TASK: LIFE SKILLS GRADE 2: TERM 2							
LO	AS	FAT	ATTAINMENT TARGET	ACTIVITY	FORM	TOOL		
2	4&5	1	Identifies values and morals from diverse African Cultures Describes important days from diverse religions	FAT 1: Activity 1 Look at the picture below and match them with relevant names e.g. food according to culture, attire according to religions, building according to denominations	Written	Checklist		
2	3	1	List qualities of a good friend and gives reasons	FAT 1: Activity 2 Let learners fill in the worksheet which is about the qualities of a good friend	Written	Memoran dum		
3	3,4&5	1	Demonstrate and discusses emotions in various situations	FAT 1: Let learners debate about the scenario depicting conflict situation. The other group role play the same scenario	Oral/ Discussion	Rubric		
1	3	1	Identifies communicable diseases and explains measures to project self and others	FAT 1: Tabulate the communicable diseases and the common illnesses on the appropriate columns		Memoran dum		
3	5	1	Understanding of different languages within the Anthem Identifies National symbols and signs	FAT 1: Group activity Activity 1 Learners in groups develop a collage and National symbols	Project	Rubric		
3	2	1	Basic precautions against the spread of diseases	FAT 1: Activity 2 Draw different flow diagrams with different illnesses, learners fill in symptoms for each diseases indicated on their books (mind maps)	Written	Memoran dum		

	DESCRIPTION OF FORMAL ASSESSMENT TASK: LIFE SKILLS GRADE 2: TERM 2							
LO	AS	FAT	ATTAINMENT TARGET	ACTIVITY	FORM	TOOL		
2	3	1	Demonstrates and discusses emotions in various situation	FAT 1: Activity 3 Divide the class into groups and give them enough cards written the following feelings: happy, scared, sad, bored, worried, tired, excited etc To discuss and even dramatise (using different facial expression in the end learners must be able to tell things aren't well	Oral/dramatisa tion	Checklist		
4	1	1	Participate in a variety of indigenous outdoor games with simple rules, individually and with a partner	FAT 1:Activity 4 Learners participate in the indigenous games. They must stick to the set rules for each game.	Practical	Rating scale		

			DESCRIPTION OF FORMAL ASSE GRADE 2:			
LO	AS	FAT	ATTAINMENT TARGET	ACTIVITY	FORM	TOOL
1	2	1	Suggests and investigates actions to the make home and school environment healthier	FAT 1: Activity 1 Let the learners use papier mache (old newspapers, flour and water to make glue) to make innovative objects that can be painted, decorated and perhaps sold	Project	Rubric
4	1	1	Participate in structured activities using equipments	FAT 1: Activity 2 Take them outside, have different stations with different activities to be done. Let each learners choose where to go and what to play	Written	Rubric
2	4	1	Identifies values of morals from diverse culture	FAT 1: Learners are given worksheet with two columns one with people in the community and another with jobs done by people. They match the two columns	Written	Rubric
2	5	1	Understands who celebrates these days, how and why	FAT 1: They make celebration cards	Written	checklist

FORMAL ASSESSMENT TASKS ACTIVITY 1-4 Terms 1 GRADE 2 TEACHER'S COPY

FORMAL ASSESSMENT TASK 1 : TERM 1 GRADE 2

ACTIVITY 1

LO 3 AS 1 Written Response

Ask the learners to draw themselves. Below the diagram they should write at least three sentences about what they like about their looks. They show their work to a partner

ACTIVITY 2

LO 1 AS 2 Written Response

Learners match traffic/road signs with words the correct word

ACTIVITY 3

LO 2 AS 3

They trace their hands and in each finger they write characteristics of a good friend

ACTIVITY 4

LO 1 AS 1

Ask the learners to bring 2 litre bottles to the class. Give them instructions how to make a sand filter (they use the upper part of 2 litre bottle.

ACTIVITY 5

LO 2 AS 1

Discussions about children's rights and responsibilities. Each group copy one right onto a poster and display it in the classroom walls

FORMAL ASSESSMENT TASKS ACTIVITY 1-4 Terms 1 GRADE 2 LEARNER'S COPY

FORMAL ASSESSMENT TASKS 1

Written Response (worksheets)

Terms 1 GRADE 2 LEARNER'S COPY

Formal Assessment Task 1 Grade 2 Term 1 Worksheet 1

Date:

1		D aller	
	1. Draw yourself in the space provided		

2. Write 3 sentences below about your looks


	1	2	3	4
	Not achieved	Partially	Achieved	Achieved with
		achieved		merit
LO 3 AS 1	Can draw but	Can draw self	Can draw and	Can draw and
Identify positive	can't write	and write one	write two	write all three
aspect of self	sentences about	good sentence	sentence about	sentences about
	his/her looks	about his/her	himself/herself	himself/herself
		looks		

Name:

Formal Assessment Task 1 Grade 2 Term 1 Worksheet 2

Name: _____

Date: _____



	1 Not Achieved	2 Partially Achieved	3 Achieved	4 Achieved with merit
LO 1 AS 1 Identifies road signs relevant to pedestrians and explain their meaning	Can identify one road sign and match with the correct name	Can identify two road signs and match with the correct name	Can identify three road signs and match with the correct names	Can identify all road signs and match with the correct names

Formal Assessment Task 1 Grade 2 Term 1 Worksheet 3

Name: _____

Date: _____

Trace your hand on the space provided and write on each finger characteristics of a good friend

Choose from the list below:

Friendly, kind, polite, unkind, rude, patient, tolerant, loyal, cruel

	1 Not achieved	2 Partially achieved	3 Achieved	4 Achieved with merit
LO 2 AS 3 List	Can list one	Can list one to	Can list three	Can list all five
the qualities of a good friend and	quality of good friend	two qualities of good friend	qualities of good friend	qualities of good friend
give reasons				

Section 6

ASSESSMENT TOOLS

Terms 1

GRADE 2

ASSESSMENT TOOLS GRADE 2 TERM 1

LO 1 AS 1: Rubric

	1	2	3	4
Can	Can't	Can but few	Can	Can do it very well
Describe source of clean water	Cannot describe sources of clean water	Can describe few source of clean water	Can describe three sources of clean water	Can describe all sources of clean water
Describe source of unclean water	Cannot describe sources of unclean water	Can describe few source of unclean water	Can describe few source of unclean water	Can describe all sources of unclean water
Name ways of purifying water	Cannot name ways of purifying water	Need help to name a few ways of purifying water	Can give three examples of ways of purifying water	Can name three or more ways of purifying water

	1 Not Achieved	2 Partially Achieved	3 Achieved	4 Achieved with merit
LO 1 AS 4 Identifies road signs relevant to pedestrians and explain their meaning	Can identify one road sign and match with the correct name	Can identify two road signs and match with the correct name	Can identify three road signs and match with the correct names	Can identify all road signs and match with the correct names
Can they observe traffic rules while crossing the road	Can't al all	Can observe few Traffic rules	Can observe most Of traffic rules	Can observe all the traffic rules rules

ASSESSMENT TOOLS GRADE 2 TERM 1

LO2 AS 3 Checklist		
Can he/she	YES	NO
Identifies good friend		
Understands the importance of initiating friendship		
Identifies bad friend		
List qualities of a good friend		
List qualities of a bad friend		

Rubric

	1 Not achieved	2 Partially achieved	3 Achieved	4 Achieved with merit
LO 2 AS 3 List the qualities of a good friend and	Can list one quality of good friend	Can list one to two qualities of good friend	Can list three qualities of good friend	Can list all five qualities of good friend
give reasons				

ASSESSMENT TOOLS GRADE 2 TERM 1

LO2 AS 2 Rubric

Criteria	1 Not Achieved	2 Partially Achieved	3 Achieved	4 Achieved with merit
Can a learner Discusses children's rights	Cannot achieve any of these	Able to achieve one of these	Able to achieve two of these	Achieve all of these
Discuss Responsibilities				
Participates in classroom voting				

Checklist LO 4 AS1, 2, 3 &4

Can a learner	Yes	No	
Participate in activities developing control, balance and rotation			
Performs expressive movements/patterns using various stimuli			
Participate in structured activity using equipment			
Participate in structured activity without equipment			

Section 7

PROGRAMME OFASSESSMENT

Terms 1-4

GRADE 2

PROGRAMME OF ASSESSMENTLEARNING PROGRAMME: LIFE SKILLSGRAD

EDUCATOR

GRADE1

YEAR

	FOCUS	TERM 1	TERM 2	TERM 3	TERM 4
FAT 1		Sources of clean and unclean	Religions	Our country	Different cultures
TASK 1		water	Cultures	Healthy living	Pollution
		Basic water purification	Communicable diseases	Communicable	Hobbies
	FOCUS	Communicable diseases and	Keeping healthy	diseases	People in the community
		symptoms	Emotions	Safety	celebrations
		Road signs	Me and My rights	Nutritious food	
		Children's rights igneous and		Friends	
		Responsibilities		Environment	
		Qualities of good friends		heritage	
		All about me			
		Participates in a variety of			
		indigenous outdoor games			
	LEARNING	LO 3 AS 1	LO 2 AS 4&5	LO 3 AS 5	LO 1 AS 2
	OUTCOMES	LO 3 AS 1 LO 3 AS 3	LO 2 AS 4&5 LO 2 AS 3	LO 3 AS 5 LO 3 AS 2	LO 1 AS 2 LO 2 AS 4
	AND	LO 3 AS 3 LO 4 AS 1		LO 3 AS 2 LO 2 AS 3	LO 2 AS 4 LO 2 AS 5
	AND		LO 3 AS 3,4 &5 LO 1 AS 3	LO 2 AS 5 LO 4 AS 1	LO 2 AS 5 LO 4 AS 1,2,3&4
	STANDARDS	LO 1 AS 4 LO 2 AS 3	LO 1 AS 5 LO 4 AS 1	LU 4 AS 1	LO 4 AS 1,2,3&4
	STANDARDS	LO 2 AS 3 LO 1 AS1	LU4 A5 I		
	ACTIVITIES	Learners brings photos in	Naming different	Identify different	Research on different
	11011111111	school, write their names and	religions in the	ethnic groups in their	cultures
		paste the photographs	community	local environment	Collection of pictures of
		Look through magazines and cut	Picture discussion on	Name the religious	cultural groups
		what they like and don't, what	religions	symbols	Sharing of cultural
		they like to do and don't	Naming the important	Poster presentation	practises
		Collate pictures and write	religious days on the	and discussion on	Exhibition of cultural
		captions underneath	calendar	South African	groups
		Draw themselves	Differentiate	National symbols	Survey around school

51

	Identify parts of the body Discuss the word "pair" let the learners identify pair their body parts e.g. two ears, two eyes, two legs, two elbows etc Talk about the importance of exercise Road survey Listing qualities of good friends Comparing characteristics of good and bad friend Sources of water Ways of purifying water Designing a sand filter	communicable diseases Discussion on precautionary measures Tabulate the communicable diseases and the common illness on the appropriate columns Reading a story on emotions Matching of different pictures with words depicting each picture Create scenarios and role play them on emotions Discussion around rights and responsibilities	Drawing of National symbols Singing of National Anthem Picture discussion on sick people What are germs Brainstorm road signs Designing a safe crossing poster	neighbourhood To identify good and bad points Discussion of need to take care of their neighbourhood Introducing the concept "recycling" Brainstorm the concept "litter" Collect and sort waste material Discuss air pollution Invite someone from the community to address learners on certain issues Discuss about helpful people in the community Discuss about places that render services to the community
--	---	--	---	---

53

\

AKNOWLEDGEMENTS

Members of the Provincial Task Team

Name	Position
Ms P. Ngculu	DCES: ECD/FP

Members of District Task Team

Name	Position	District
Ms L Matthews	DCES: ECD/FP	Grahamstown
Ms E.Voster	DCES: ECD/FP	Graafreinet
Ms X Mjele	SES: ECD/FP	Kingwilliamstown
Ms C.N Ndimeni	SES: ECD/FP	Bizana
Ms N Xoza	SES: ECD/FP	Libode
Ms N Yalezo	SES: ECD/FP	Lusikisiki
Ms R.N Ndwandwa	SES: ECD/FP	Qumbu
Ms N. Tyamzashe	SES: ECD/FP	Butterworth
Ms N Silo	SES: ECD/FP	Cofimvaba
Mr V Voyi	SES: ECD/FP	Dutywa
Ms R.S Qose	SES: ECD/FP	Ngcobo
Ms N.P Skwatsha	SES: ECD/FP	Sterkspruit
Ms B.September	SES: ECD/FP	Uitenhage

Teachers for their assistance

Name	School	Assistance
Ms N Mdingi		Butterworth